

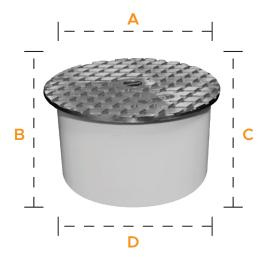
SPECIFICATION SUBMITTAL SHEET

INSIDE PIPE FIT CLEANOUT






	A	В	С	D
3"	3-1/2"	2-5/8"	2-1/2"	3"
4"	4-1/2"	2-5/8"	2-1/2"	4"



FLOOR APPLICATION INSTRUCTIONS



Pour the concrete around the stub out that remains above the floor level.



Cut the stub out as close to level




Use a Socket saver or inside pipe cutter to cut the pipe a 1/4 inch below the floor.



Apply primer and glue to the inside pipe fit cleanout and inside of the pipe.

Insert the cleanout



Push cleanout into the pipe until the cover is flush with the floor for a finished look

FEATURES: • Installs AFTER the Pour • Nickle Bronze Cover

PVC Construction

JOB NAME:			
JOB LOCATION:			
CONTRACTOR:	DATE:	ITEM TAG:	
ENGINEER APPROVAL:	DATE:	PART NUMBER:	